

Education Scotland: updates

Louise Glen

Scottish Education Awards – Making languages come alive!

Winner!
St Michael's Primary School,
Dumfries and Galloway



Runners Up:

Dalmilling Primary School, South Ayrshire St Blane's Primary School, South Lanarkshire

1+2 Support from Education Scotland

Recent publications on the National Improvement Framework:

- Astérix L2 resource for French (second level) primary
- Copernicus L3 resource for Polish (second level) primary or secondary

COMING SOON!

Progression guidance and support from first to second level in MLs

Business Planning and Ma... 👂 Business Planning and Ma... 🦸 SCILT 🔻 🌃 Glow - Sign In 👂 Business Planning and Ma... 🤌 Business Planning and Ma...

Astérix chez les Pictes

Last updated: 29 April 2016

What is this?

A resource to support learning French, using all four language learning skills. Activities allow learners to match the written and spoken word, to listen and respond to language used in the context of the story and to write in French in a variety of ways. The resource also supports practitioners by offering a platform that can lead to wider learning opportunities, especially in exploring the cultural aspects of 'Bandes Dessinées (BD) – comic books - in the French speaking world.

The teacher's notes give a possible ways of exploiting this resource but are in no way prescriptive.

Who is this for?

These materials are aimed at learners working towards or at second level in primary school and could be adapted for learners in S1/2 in the secondary BGE.

How to use this learning and assessment resource to improve practice

Reading a comic book of this type that is aimed at native speakers of the language may seem daunting to both teachers and learners. However, the learning in this resource is made accessible through the use of images and the synopsis of the story





























Second Level Learning Journey - French

Theme: Astérix chez les Pictes

Curriculum area: Modern Languages (French)

Introduction

This learning resource develops learners' understanding and knowledge of French culture through the medium of 'bandes dessinées'- comic books. The resource takes learners through a number of tasks which build on their knowledge about the role of comic books in French culture and further reinforces vocabulary and phrases for personal information and descriptions. The resource can also be used to allow learners to make comparisons with life in Scotland and France during Roman times. Through such activities, learners continue to develop their language skills and their curiosity and understanding of the world around them.

Prior learning

Learners should:

- have experienced a variety and range of activities in the target language, which will encourage the development of their knowledge about language.
- be able understand the principles of using a bi-lingual dictionary.
- be familiar with the vocabulary of self/ descriptions/home area/ numbers /parts of the body/colours

Experiences and outcomes Modern Languages

- I can take part effectively in prepared conversations by sharing information about myself and others or interests of my choice, using familiar vocabulary and basic language structures. MLAN 2-03b
- I work on my own and with others to understand text using appropriate resources, demonstrating my understanding by matching written words to pictures and by reconstructing the text in a logical sequence, for example. MLAN 2-08a
- I have worked with others, using a variety of media including ICT where appropriate, and can contribute successfully to a presentation in English, supported by use of the language I am learning, on an aspect of life in a country where the language I am learning is spoken. MLAN 2-06b











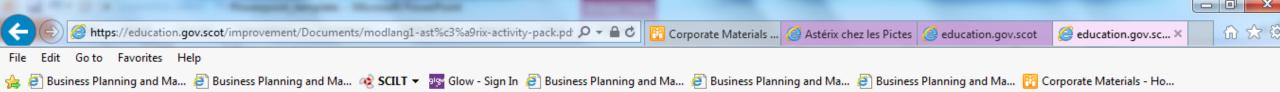












Activité 1 – Les personnages- the characters

Qui est-ce? Look at the pictures below and match with the correct picture. Can you name the characters from the descriptions using their French names from the story? Sound files in Zip folder.

1.Il est petit. Il porte une grande moustache. Il est très fort. Il est très courageux



Activity1-1.mp3



2. Il est grand et très fort. Il porte une grande moustache et il est un peu gros. Il est le meilleur ami d'Astérix.



Activity1-2.mp3



3. Il est vieux et mince. C'est le druide qui fait la potion



































Business Planning and Ma... 👂 Business Planning and Ma... 🦸 SCILT 🔻 🕎 Glow - Sign In 👂 Business Planning and Ma... 🤌 Business Planning and Ma...

Gwiazda Kopernika – The Star of Copernicus

Last updated: 9 June 2016

What is this?

This learning resource offers learners an L3 experience, where they can develop a basic understanding and knowledge of Polish language and culture through the medium of the film Gwiazda Kopernika - The Star of Copernicus, which follows the life of the famous Polish scientist. The language learning links to the film and the topics and themes from the story. Learners will build a basic knowledge of the Polish language at a depth that will fulfil the criteria for an L3 experience insert either at primary or secondary level. The resource will offer learners an introduction to Polish culture and will build on their prior knowledge of the solar system and heliocentricity. Through these experiences learners will be able to make comparisons between life in Scotland and Poland and could draw on the experiences of any native speakers in the classroom. The activities in this resource will allow learners to continue to develop their language skills and their curiosity and understanding of the world around them.

Who is this for?

These materials are aimed at learners working towards or at second level in their L2 in primary school as an L3 insert or as a stand-alone L3 experience within the secondary BGE.

Download(s)

Related links

Astérix chez les Pictes






































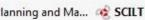
Corporate ... (2) Astérix che... (2) education.... (2) education.... (2) Gwiazda K... (3) educati... ×

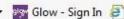


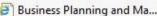







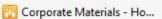














L3 Polish Learning Resource



Theme: Copernicus (Gwiazda Kopernika - The star of Copernicus)

Curriculum area: Modern Languages

Introduction

This learning resource offers learners an L3 experience, where learners can develop a basic understanding and knowledge of Polish language culture through the medium of the film 'Gwiazda Kopernika' - The star of Copernicus, which follows the life of the famous Polish scientist. The language learning links to the film and the topics and themes from the story. Learners will build a basic knowledge of the Polish language at a depth that meets the criteria for an L3 experience insert either at primary or secondary level. The resource offers learners an introduction to Polish culture and builds on their prior knowledge of the solar system and heliocentricity. Through these experiences, learners are able to make comparisons between life in Scotland and Poland and can draw on the experiences of any native speakers in the classroom. The activities in this resource will allow learners to continue to develop their language skills and their curiosity and understanding of the world around them.

Prior learning

Learners should:

- have experienced a variety and range of language learning activities in their L2, which will support the learning of another language.
- be able to understand the principles of using a bi-lingual dictionary, glossary or other resource to assist understanding.
- have an awareness subtitling and dubbing

Experiences and outcomes Modern Languages

- I work on my own and with others to understand text using appropriate resources, demonstrating my understanding by matching written words to pictures and by reconstructing the text in a logical sequence, for example. MLAN 2-08a
- I have worked with others, using a variety of media including ICT where appropriate, and can contribute successfully to a presentation in English, supported by use of the language I am learning, on an aspect of life in a country where the language I am learning is spoken. MLAN 2-06b















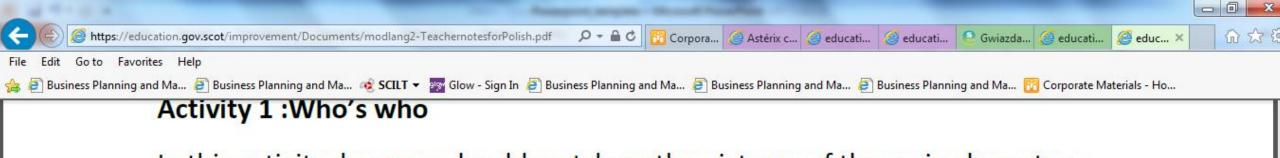








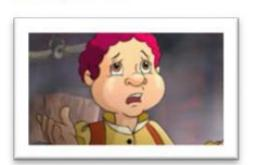




In this activity, learners should match up the pictures of the main characters from the story by reading and listening to the sound files.

Key vocabulary and sound files have been added to allow learners to practise pronunciation of family members and their relationship to the young Copernicus.

Answers:







Close friend (m)

Copernicus

Brother

























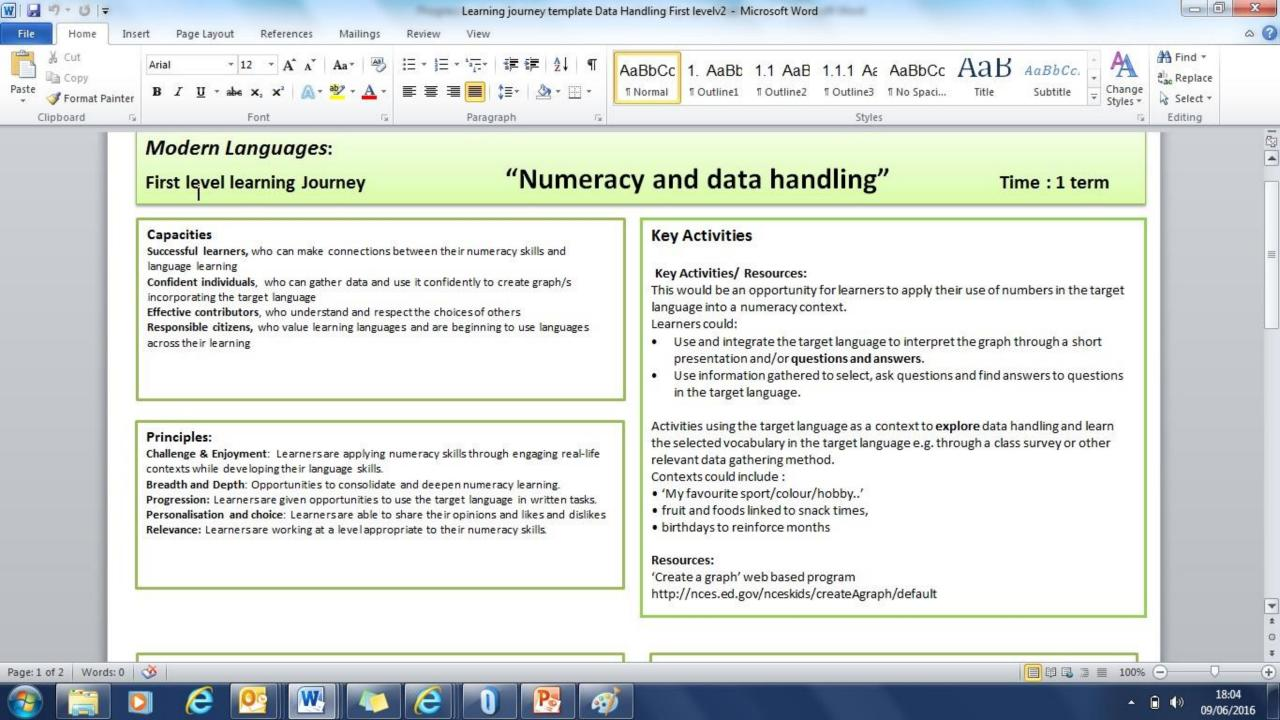


Progressing from first to second level in MLs - resource

- 1. New and updated learning maps for first and second level supporting teachers to embed language learning into a selection of typical learning experiences in the primary curriculum.
- 2. A closer look at evidence of progression from first to second level within the theme of the environment.
- 3. An 'At-a-glance' poster on how language learning relates to the four capacities.
- 4. Guidance from primary 1 to primary 7 on how to incorporate learning about cultural standards in the country/countries where the target

language is spoken, as children move up the school.

- 5. Guidance on how to ensure that embedded classroom routine language contains depth and progression, as children move up the school.
- 6. Film clips of class teachers delivering language in different stages, plus staff views on making the change from MLPS to PLL.
- 7. Film clips of a revisit to a primary 3/4 class, whose primary 1/2 language learning began in 2013. Views of class teacher on progress made by the class, as well as views on her own progress in teaching languages.
- 8. Updated framework on Assessing Progress and Achievement.





Effective contributors, with an enterprising attitude who can work in partnership and teams and who have the ability to take the initiative and lead.

Responsible citizens, who can suggest ways of living in more environmentally-responsible ways to protect the world's rainforests.

Principles:

Challenge & Enjoyment: Learners use a variety of resources to deliver a short presentation on the topic using ICT where appropriate.

Breadth: Learners explore and research a wide variety of issues related to the rainforest building on prior learning across the four skills.

Progression: Learners extend and apply vocabulary from prior learning.

Depth: Learners read and decode a range of texts with increasing complexity

in order to inform a short presentation on this topic using some target language.

Relevance: Learners make links to prior learning in both the target language and in science

Personalisation and Choice: Building on prior language learning, learners use their knowledge of the target language to create a short presentation.

which are similar in English.)

Identify areas of tropical rainforest on a world map. Plot and label the equator and tropics of Cancer and Capricorn as well as countries where the target language is spoken.

Explore place names of countries and their origins (e.g.) Costa Rica, Cote d'Ivoire Revise weather vocabulary and explore ordinal numbers.

Apply and extend familiar vocabulary to describe each of the rainforest layers (e.g.) dark, humid. Create a role play using simple phrases supported by gesture to convey a day and night spent in the rainforest (e.g.) becoming hot, having nowhere to cool down, getting wet and not being able to dry out.

Read short texts on the rainforest which contain some familiar vocabulary used in a different context. Extract key information using a bilingual dictionary and/or word list for support. Individual/paired writing activity: Choose a particular animal and present information in the 3rd person in the target language - describe the animal's habitat, colour, size, diet, how it has adapted to the rainforest and any threats to its survival. Use a bilingual dictionary and/or word banks for support.

Respond to questions from peers who try to guess the chosen animal - Where do you live? What colour are you?

Deliver a short presentation using some target language. This could be a PowerPoint, poster, leaflet or any other media.

Resources:

http://www.rainforest-alliance.org

http://kids.mongabay.com/elementary/002.html

Assessment: In the target language can learners: Page: 1 of 2 | Words: 0 |



























■ ■ ■ 100% -



Education Scotland

Denholm House Almondvale Business Park Almondvale Way Livingston EH54 6GA

T +44 (0)141 282 5000

E enquiries@educationscotland.gov.uk

www.educationscotland.gov.uk

Transforming lives through learning